Shinhan Sukuk Syariah I

December 2022 (for the period ended December 30, 2022)



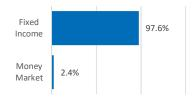
Fund Information

| Inception Date | December 27, 2016 | | | |
|-------------------|-----------------------|--|--|--|
| Effective Number | S-756/D.04/2016 | | | |
| Fund Category | / Fixed Income Sharia | | | |
| Currency | Indonesian Rupiah | | | |
| AUM (IDR billion) | 1,047.49 | | | |
| NAV / unit | 1,658.18 | | | |
| Custodian | PT Bank Mega Tbk | | | |
| Min. Subscription | IDR 10,000,000 | | | |
| Management Fee | Max. 2.00% | | | |
| Custodian Fee | Max. 0.20% | | | |
| Subscription Fee | Max. 2.00% | | | |
| Redemption Fee | Max. 2.00% | | | |
| Switching Fee | Max. 2.00% | | | |
| ISIN Code | IDN000272606 | | | |
| | | | | |

Investment Policy

| Fixed Income Sharia | 85% - |
|---------------------|-------|
| Money Market Sharia | 0% |

Asset Allocation



Top Holdings (in alphabetical order)

PBS036 PBS012 PBS015 PBS022 TD Bank Panin Dubai Syariah TD BTPN Syariah SIAGII (Sukuk) SIMORA (Sukuk) SMPTHK (Sukuk) SMWIKA (Sukuk) About Shinhan Asset Management Indonesia

Shinhan Asset Management Indonesia (SAMI), formerly Archipelago Asset Management, is part of Shinhan Financial Group, a global financial corporation which operates through banking, insurance, brokerage, and other services. Run by professionals with extensive experience in capital market, SAMI manage various funds for institutional and retail clients based on BAPEPAM LK permit no KEP-04/BL/MI/2012.

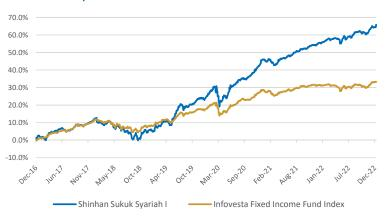
Investment Objective

Shinhan Sukuk Sharia I aims to provide mid to long term return while maintaining stability through Sharia compliant fixed income portfolio as regulated by Sharia principal in Indonesia

Performance Graph

100%

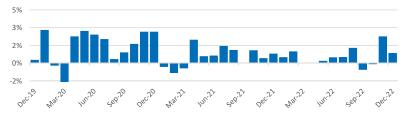
- 15%



Historical Return

| | 1M | 3M | 6M | YTD | 1Y | 3Y | SI | | |
|------------|-------|-------|-------|-------|-------|--------|--------|--|--|
| SSSI | 0.87% | 3.05% | 4.32% | 6.58% | 6.58% | 33.11% | 65.82% | | |
| IFIF Index | 0.43% | 2.13% | 2.11% | 1.32% | 1.32% | 13.00% | 33.59% | | |

Monthly Return



Disclaimer

INVESTMENT THROUGH MUTUAL FUND CONTAINS RISK. BEFORE DECIDING TO INVEST, PROSPECTIVE INVESTORS MUST READ AND UNDERSTAND THE PROSPECTUS. PAST PERFORMANCE DOES NOT GUARANTEE / REFLECT PERFORMANCE INDICATIONS IN THE FUTURE.

This Materials (the "Materials") have not been approved or rejected by the Financial Services Authority (Otoritas Jasa Keuangan), and OJK has not passed on or endorsed the merits of this Materials or the accuracy or the adequacy of the Materials.

The information contained herein has been compiled from sources that we believe to be reliable. No warranty, whether expressed or implied, is made to the accuracy or completeness of the information. This materials do not constitute offers or sales and are for information purposes only. In deciding whether to invest, you shall not rely on any information provided herein and should make your own investigations and is encouraged to seek assistance from, as well as consult to, experienced professionals in matters relating to investments. Shinhan Asset Management Indonesia as Investment Manager is registered and supervised by OJK.



PT Shinhan Asset Management Indonesia Tel :+62 21 3952 5500 www.shinhan-am.co.id